

WELCOME TO DOREMA

Established since 1987, for more than 35 years, Dorema have been specialising in the design and manufacturing of quality caravan and motorhome awnings.

As a leading manufacturer within the leisure industry, we source a variety of high-performance materials to produce our fantastic portfolio of products. From lightweight to the most durable, each awning is thoroughly checked prior to receiving its Dorema Quality Certificate. This stamp of approval is a recognised standard that is envied within our industry.

We strive to incorporate the very latest technologies and to introduce those of the future. Each of our awnings are designed to suit the differing needs and demands of today's and tomorrow's campers.

Our passion is to enhance space and create an extra dimension to the joy of camping.

Dorema's collection of awnings caters to all tastes and our nationwide network of dealers are there to assist you in making the right choice.

It does not stop there, our wonderful team in the UK are able to share their wealth of knowledge. They are more than happy to be of assistance and to guide you to your new Dorema awning.

"Your holiday starts here!"



Our awnings and canopies are developed and produced in our own state of the art production facilities in Europe.



We stand for quality and service. Dorema uses the very latest technologies to ensure that our products are trouble free and that you, the customer, are able to have many happy holidays.





DETAILS **QUALITY IS IN THE DETAIL**

DOREMA CONTENT

STENCATE OUTDOOR FABRICS

Dorema awnings are manufactured using, world leading, TenCate outdoor fabrics which provide optimal all round protection for years of enjoyment.

DormaTex is coated polyester material, which has been exclusively designed by TenCate for Dorema Awnings.



Doréma only uses the high quality zippers of YKK and Optilon to ensure ease of use for years to come.

SICEN INDUSTRIES

SIOFN is the World market leader in coated technical textiles.

Standard with all Dorema awnings: Draught Skirt / Wheel Arch Cover / Ladder Straps / Heavy Duty Nylon Pegs / Canvas & Frame Bags.



SafeLock System fitted as standard to attach the optional extra SafeLock System Kit.

Caravans

Measure your caravan through the awning rail from ground to ground (A-B-C) as shown in the diagram below. Then check your measurement against the chart. This will provide you with the Dorema awning size required.



Seasonal Caravanners please note:

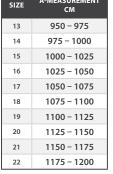
Dorema strongly recommend that anyone seasonally siting their awning should measure the caravan on the seasonal pitch prior to ordering their awning, (for example, a pitch with decking could alter the awning size required).

	'
SIZE	A-MEASUREMENT CM
2	675 – 700
3	700 – 725
4	725 – 750
5	750 – 775
6	775 – 800
7	800 - 825
8	825 - 850
9	850 - 875
10	875 – 900
11	900 – 925
12	925 – 950

SIZE	A-MEASUREMENT CM
13	950 - 975
14	975 – 1000
15	1000 - 1025
16	1025 – 1050
17	1050 - 1075
18	1075 – 1100
19	1100 - 1125
20	1125 – 1150
21	1150 – 1175
22	1175 – 1200



EasyGrip system for rapid locking and ease of frame tensioning.







TOURING		
INTENDED USE	Awning suitable for touring holidays and short breaks. Up to 12 weeks per year between March to September.	
SUITABLE FRAMES	Steel / ALU / FibreTech Plus / EAF System (Easy Air Frame)	



SEASONAL

INTENDED USE	Awning suitable for long periods of continuous use between March to October.		
SUITABLE FRAMES	25 mm or 28 mm Steel / EAF System		



WINTER		
INTENDED USE	Made from heavy duty PVC materials suitable for winter conditions from October to March.	
SUITABLE FRAMES	Steel	



Easy Air Frame system.



• Daytona 240	4-5
• Garda 240 & Garda 240 De Luxe	6-7
• Emerald 270	8-9
 Onyx 270 President 250, XL300, XL280 De Luxe 	10-11 12-13
• Royal 350 De Luxe	14-15
PORCH AWNINGS (poled)	
Introduction	16-17
• Davos / Oslo	18
Mistral / Mistral XL	19
• Safari	20
Omega De Luxe	21
• Quattro 225, 275 & 380, 430	22-23
AIR AWNINGS	
 Introduction 	24-25
Full Awnings	
Daytona Air	26-27
• Luxor Air 280	28-29
Horizon Air De Luxe	30-31
Porch Awnings	
Magnum Air Force All Season	32-33
SUN CANOPIES	
 Introduction 	34
 Uni, Monaco & Nice 	35
• Panorama	36
• Mondial	37
• Palma	38

ACCESSORIES

39-43

DAYTONA 240

The best for less

European touring quality coated polyester / Beading to attach Palma awning canopy

Technical Data:

Depth:

 Daytona 240
 240 cm

 Sizes:
 750 - 1125

 Colour:
 charcoal / grey

Standard frame: 25 mm EasyGrip steel

Material Roof: European touring quality coated polyester. Material Sides: TenCate touring quality coated polyester. Frontpanels: Both front panels are fitted with a door and can be rolled down or zipped out.

Sidepanels: Both panels are fitted with a door and can be zipped out, part fly screen to one side panel.

Combined weight (canvas + standard frame):

Daytona 240 Size 5 = 31 kg / Size 19 = 47 kg (approx.)







EUROPE









• SafeLock System Kit

Part fly screen to one side panel

- Lightweight FibreTech Plus EasyGrip frame upgrade
- Annex

Front apex

Inner tent

- Roof Support poles
- Stormpoles
- Veranda pole
- Starlon carpet
- Palma awning canopy



Annex 215 x 130 cm



FRAME UPGRADE COST	
FIBRETECH PLUS EASYGRIP FRAME 5-9	£132
FIBRETECH PLUS EASYGRIP FRAME 10-14	£197
FIBRETECH PLUS EASYGRIP FRAME 15-17	£238
FIBRETECH PLUS EASYGRIP FRAME18-19	£246

OPTIONAL EXTRAS		
ANNEX	£399	
ALU FRAME UPGRADE FOR ANNEX	£41	
SAFELOCK SYSTEM KIT	£33	
INNERTENT	£100	

DAYTONA IS NOT RECOMMENDED FOR SEASONAL SITE USE

GARDA 240 & 240 **DELUXE**

Elegant and practical in design

Great for both seasonal sites and touring use / European TenCate materials Garda 240 De Luxe: External zipped privacy blinds fitted as standard

Technical Data:

Depth:

 Garda 240
 240 cm

 Garda 240 De Luxe
 240 cm

 Sizes:
 825 - 1125

 Colour:
 charcoal / grey

Standard frame: 25 mm EasyGrip steel

Material Roof: TenCate All Season coated polyester.

Material Sides: TenCate All Season coated polyester.

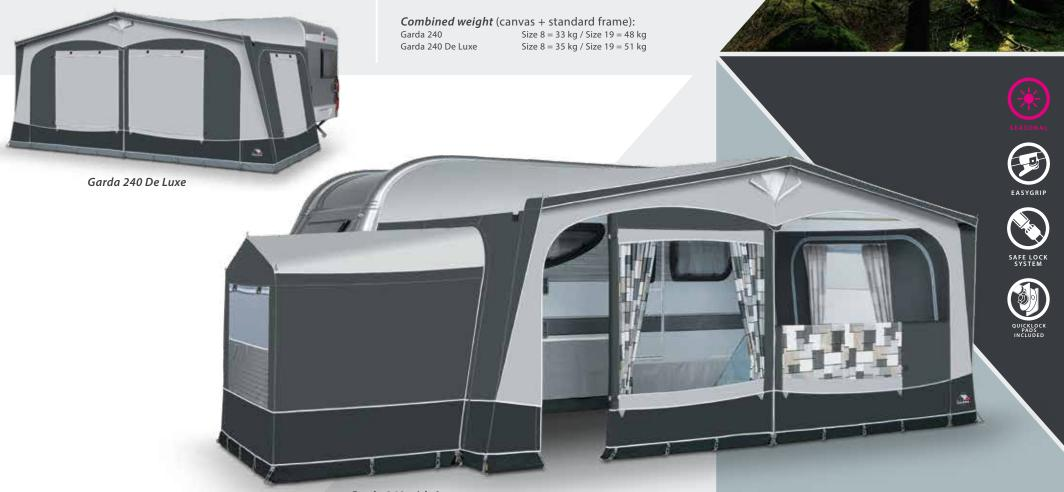
Frontpanels: Both front panels are fitted with a door and

can be rolled down or zipped out.

Sidepanels: Both panels are fitted with a door and can be zipped out.

Part fly screen fitted to both side panels.

Privacy Blinds: External zipped privacy blinds fitted to De Luxe model only.




GARDA 240 & 240 **DELUXE**

Seasonal



OUALITY



- Canopy poles
- SafeLock System Kit

Part fly screen to both side panels

- 28 mm EasyGrip steel frame upgrade
- Lightweight FibreTech Plus EasyGrip frame upgrade
- Annex

Front apex

• Annex De Luxe (Both annexes feature our double zip system to refit side panel)

- Inner tent
- Roof Support poles
- Stormpoles
- Veranda pole
- Starlon carpet
- Palma awning canopy



Annex De Luxe 215 x 130 cm (with rear door)



s	IZE	СМ	GARDA 240	GARDA 240 DLX
	8	825 - 850	£1174	£1325
	9	850 - 875	£1237	£1397
	10	875 – 900	£1265	£1429
	11	900 – 925	£1309	£1474
	12	925 – 950	£1340	£1500
	13	950 – 975	£1365	£1561
	14	975 – 1000	£1429	£1633
	15	1000 - 1025	£1500	£1678
	16	1025 - 1050	£1531	£1709
	17	1050 - 1075	£1561	£1734
	18	1075 - 1100	£1589	£1796
	19	1100 - 1125	£1620	£1824

FRAME UPGRADE COST	
28 MM EASYGRIP STEEL FRAME 8-9	£58
28 MM EASYGRIP STEEL FRAME 10-14	£56
28 MM EASYGRIP STEEL FRAME 15-17	£77
28 MM EASYGRIP STEEL FRAME 18-19	£77
FIBRETECH PLUS EASYGRIP FRAME 8-9*	£132
FIBRETECH PLUS EASYGRIP FRAME 10-14*	£197
FIBRETECH PLUS EASYGRIP FRAME 15-17*	£238
FIBRETECH PLUS EASYGRIP FRAME18-19*	£246

OPTIONAL EXTRAS	
ANNEX	£499
ANNEX DE LUXE (WITH REAR DOOR)	£529
ALU FRAME UPGRADE FOR ANNEX	£41
SAFELOCK SYSTEM KIT	£33
INNER TENT	£109

*THE FIBRETECH PLUS FRAME OPTIONS ARE NOT SUITABLE FOR SEASONAL SITE USE

EMERALD 270

Cut to perfection!

Very latest modern and unique design / Detachable mud wall / Extra 270cm depth

Technical Data:

Depth: 270 cm **Sizes:** 825 - 1200

Front and side panels removed to

create a sun canopy

Colour: charcoal / grey

Standard frame: 28 mm EasyGrip steel

Canopy poles supplied as standard on all sizes

Material Roof: TenCate All Season coated polyester, printed pattern design on the inside.

Material Sides: TenCate All Season heavy quality coated polyester.

Frontpanels: Both front panels are fitted with a door and

can be rolled down or zipped out.

Sidepanels: Both panels are fitted with a door and can be zipped out.

Full fly screen fitted to both side panels.

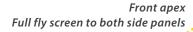
Combined weight (canvas + standard frame): Emerald 270 Size 8 = 44 kg / Size 22 = 68 kg FROM **£1724**


















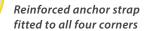
EMERALD 270

Seasonal

Optional Extras:

- SafeLock System Kit
- Lightweight FibreTech Plus EasyGrip frame
- Annex De Luxe XL
- Inner tent XL (Annex De Luxe XL features our double zip system to refit side panel)
- Roof Support poles
- Stormpoles
- Veranda pole
- Starlon carpet
- Palma awning canopy





SIZE	СМ	EMERALD 270
8	825 - 850	£1724
9	850 - 875	£1793
10	875 – 900	£1850
11	900 – 925	£1907
12	925 – 950	£1949
13	950 – 975	£1977
14	975 – 1000	£2033
15	1000 - 1025	£2131
16	1025 - 1050	£2187
17	1050 - 1075	£2230
18	1075 - 1100	£2270
19	1100 - 1125	£2315
20	1125 - 1150	£2355
21	1150 - 1175	£2384
22	1175 - 1200	£2524

FRAME UPGRADE COST	
FIBRETECH PLUS EASYGRIP FRAME 5-9*	£111
FIBRETECH PLUS EASYGRIP FRAME 10-14*	£108
FIBRETECH PLUS EASYGRIP FRAME 15-17*	£124
FIBRETECH PLUS EASYGRIP FRAME18-22*	£125

OPTIONAL EXTRAS	
ANNEX DE LUXE XL	£629
ALU FRAME UPGRADE FOR ANNEX	£41
SAFELOCK SYSTEM KIT	£33
INNER TENT XL	£136

*THE FIBRETECH PLUS FRAME OPTION IS NOT SUITABLE FOR SEASONAL SITE USE

ONYX270

ELEGANT AND SLEEK MODERN CURVED DESIGN

The Onyx 270 is part of our 'Gem' collection. Its curved lines are wonderfully complimented by the sleek and elegant design.

Keeping in line with our passion, the 270cm depth with the extra deep sun canopy enhances space and creates an extra dimension to the joy of camping.

This fantastic awning incorporates our unique detachable mud wall system for easy maintenance.

Equiped with the latest technologies, this truly amazing fullsize awning caters to the differing needs and demands of today's and tomorrow's campers.

FROM

- OPTIONAL ZIPPED ON SUN CANOPY .
 - **DETACHABLE MUD WALLS**
 - EXTRA 270CM DEPTH •











Onyx 270 with Onyx sun canopy







Seasonal





Technical Data:

Depth: 270 cm + 50 cm canopy

Sizes: 850 - 1050 Colour: charcoal / grey

Frame: 28 mm EasyGrip steel

Combined weight (canvas + frame):

Onyx 270 Size 9 = 56 kg / Size 16 = 74 kg

Onyx 270 sun canopy 20 kg (approx.)

Full fly screen to both side panels 2 x triangular fly screens fitted to the front of the awning Material Roof: TenCate All Season coated polyester, printed pattern design on the inside.

Material Sides: TenCate All Season heavy quality coated polyester.

Frontpanels: Both front panels are fitted with a door and can be rolled down or zipped out.

Sidepanels: Both panels are fitted with a door and can be zipped out. Full fly screen fitted to both side panels.

Optional Extras:

- SafeLock System Kit
- Annex De Luxe XL
- Inner tent XL
- Roof Support poles

- Stormpoles
- Veranda pole
- Starlon carpet
- Onyx sun canopy (depth 200 cm)
- Onyx sun canopy side panel set

(Annex De Luxe XL features our double zip system to refit side panel)





OPTIONAL EXTRAS	PRICE
SUN CANOPY SIDEPANEL SET	£207
ANNEX DE LUXE XL	£644
SAFELOCK SYSTEM KIT	£33
INNER TENT XL	£123

£2454

£841

1025 - 1050

*THE FIBRETECH PLUS FRAME OPTION IS NOT SUITABLE FOR SEASONAL SITE USE

1	
Onyx 270 v	vith veranda effect

PRESIDENT 250, XL300 & XL280DELUXE

Perfection is reflected in the detail

Ultimate European quality awning for seasonal sites or touring use / Printed pattern on inside of roof / Latest DormaTex TenCate materials / External zipped privacy blinds fitted as standard on XL280 De Luxe only

Technical Data:

Depth:

President 250 250 cm President XL 280 DLX 280 cm President XL 300 300 cm Sizes: 775 - 1200 Colour: charcoal / grey Standard frame: 28 mm EasyGrip steel

Privacy Blinds: External zipped privacy blinds fitted to De Luxe

Canopy poles supplied as standard on all sizes

Material Roof: TenCate All Season coated polyester, printed pattern design on the inside.

Material Sides: DormaTex TenCate All Season coated polyester.

Frontpanels: Both front panels are fitted with a door and can be rolled

down or zipped out.


Sidepanels: Both panels are fitted with a door and can be rolled down

or zipped out. Part fly screen fitted to both side panels.

Combined weight (canvas + standard frame):

President 250 Size 6 = 38 kg / Size 22 = 60 kg (approx.)

President XL 280 DLX Size 6 = 41 kg / Size 22 = 64 kg (approx.)

















PRESIDENT 250, XL300 & XL280DELUXE

Seasonal



pattern roof

Optional Extras:

- SafeLock System Kit
- Lightweight FibreTech Plus EasyGrip frame
- Annex
- Annex De Luxe (Both annexes feature our double zip system to refit side panel)

- Inner tent
- Roof Support poles
- Stormpoles
- Veranda pole
- Starlon carpet
- Palma awning canopy





SIZE	СМ	PRESIDENT 250	PRESIDENT XL300	PRESIDENT XL280 DLX
6	775 – 800	£1497	£1628	£1688
7	800 - 825	£1542	£1674	£1747
8	825 - 850	£1586	£1716	£1806
9	850 - 875	£1615	£1777	£1894
10	875 – 900	£1703	£1850	£1983
11	900 - 925	£1733	£1909	£2041
12	925 - 950	£1762	£1953	£2070
13	950 - 975	£1820	£2011	£2129
14	975 – 1000	£1922	£2087	£2205
15	1000 - 1025	£1983	£2144	£2306
16	1025 - 1050	£2026	£2187	£2351
17	1050 - 1075	£2056	£2232	£2410
18	1075 - 1100	£2082	£2291	£2451
19	1100 - 1125	£2146	£2318	£2509
20	1125 - 1150	£2174	£2362	£2553
21	1150 - 1175	£2215	£2406	£2597
22	1175 - 1200	£2260	£2451	£2642

FRAME UPGRADE COST	
FIBRETECH PLUS EASYGRIP FRAME 6-9*	£111
FIBRETECH PLUS EASYGRIP FRAME 10-14*	£108
FIBRETECH PLUS EASYGRIP FRAME 15-17*	£125
FIBRETECH PLUS EASYGRIP FRAME18-22*	£125

OPTIONAL EXTRAS	
ANNEX	£543
ANNEX DE LUXE (WITH REAR DOOR)	£589
ALU FRAME UPGRADE FOR ANNEX*	£41
SAFELOCK SYSTEM KIT	£33
INNERTENT	£100

*THE FIBRETECH PLUS FRAME OPTION IS NOT SUITABLE FOR SEASONAL SITE USE

ROYAL 350DELUXE

The ultimate awning for the seasonal camper

The Regal awning of our entire collection, this model combines high quality and space with versatility

Technical Data:

 Depth:
 350 cm

 Sizes:
 825 - 1200

 Colour:
 charcoal /grey

Standard frame: 28 mm EasyGrip steel

Privacy Blinds: External zipped privacy blinds fitted to all windows.

Front door panel can be positioned left or right hand side. Canopy poles supplied as standard on all sizes. *Material Roof:* TenCate All Season coated polyester, printed pattern design on the inside.

Material Sides: DormaTex, TenCate All Season coated polyester Frontpanels: Both panels can be rolled down or zipped out.

They can also be positioned forward to create an extra deep 350 cm deep awning or stepped back, to create a 240 cm deep awning with an extra large canopy.

Sidepanels: Both panels are fitted with a door and can be rolled down or zipped out.

Combined weight (canvas + standard frame):

Royal 350 De Luxe Size 8 = 59 kg / Size 22 = 85 kg (approx.)

£2322


Front apex
Part fly screen to both side panels











ROYAL 350DELUXE

Seasonal





Optional Extras:

- 2 x SafeLock System Kit
- Partition wall to be used between the two front panels
- Annex
- Annex De Luxe
- Inner tent

(Both annexes feature our double zip system to refit side panel)

Partition wall (optional) used at right angles to front panels to create the layout as shown in the image

- Roof Support poles
- Stormpoles
- Veranda pole
- Starlon carpet
- Palma awning canopy
- Extra front panel for a portal solution





OormaTex Walls	· · · · · · · · · · · · · · · · · · ·	

SIZE	СМ	ROYAL 350 DLX	EXTRA FRONT PANEL
8	825 - 850	£2322	£329
9	850 - 875	£2410	£336
10	875 – 900	£2528	£343
11	900 - 925	£2589	£357
12	925 – 950	£2662	£366
13	950 - 975	£2780	£375
14	975 – 1000	£2839	£384
15	1000 - 1025	£2927	£398
16	1025 - 1050	£2986	£412
17	1050 - 1075	£3047	£422
18	1075 - 1100	£3120	£434
19	1100 - 1125	£3191	£447
20	1125 - 1150	£3251	£466
21	1150 - 1175	£3311	£484
22	1175 - 1200	£3355	£505

OPTIONAL EXTRAS	
ANNEX	£543
ANNEX DE LUXE (WITH REAR DOOR)	£589
SAFE LOCK SYSTEM (REQUIRES 2 SETS)	£33
INNERTENT	£109
PARTITION WALL	£233



DOREMA PORCH AWNINGS

When producing our porch awnings, we incorporate the same quality materials that can be found on our collection of full awnings. The demands of today's and tomorrow's campers are at the forefront of our innovation and design process, while maintaining our passion to enhance space and create an extra dimension to the joy of camping.

'Which porch awning will fit my caravan?'

This is a common question that we are regularly asked. Our porch awnings are designed to fit along the straight horizontal section of the awning rail on your caravan (measurement A). The measurement from the ground to the awning rail, at the top of your caravan, should be 235cm to 250cm (measurement B).



We provide the floor size measurement and the roof width measurement for all of our porch awnings. These measurements will determine whether the sides of the porch awning are sloping or 90 degrees vertical. There are other factors which you may want to consider, for example, the location of vents, lockers, windows, etc. With this information you will be able to make the right choice on the porch awning that best suits your requirements.

DAVOS & OSLO

Winter porch awning

Heavy Duty PVC materials /

Use of internal or external pegging points allow the mudwalls to be positioned inside or outside

Technical Data:

Height: To fit caravans from 235-250 cm

Floor sizes: Roof Width including canopy:

Size 1: 200 x 200 cm 200 cm + 2 x 20 cm Size 2: 250 x 200 cm 250 cm + 2 x 20 cm Size 3: 300 x 200 cm 300 cm + 2 x 20 cm Size 4: 350 x 200 cm 350 cm + 2 x 20 cm

Standard frame:

Davos 25 mm steel

Oslo 25 mm steel freestanding

Colour:

Davos blue / grey
Oslo charcoal / grey

Roof and wall material: PVC coated polyester.

Frontpanel:

Davos Can be rolled up.

Optional Extras: Oslo

SafeLock System Kit

Rail stopperVeranda pole

Oslo Can be rolled down or zipped out.

Sidepanel: Both panels are fitted with a door and sewn in rear cushion pads

SICEN

Combined weight (canvas + standard frame):

Davos Size 1 = 28 kg / Size 3 = 31 kg (approx.)
Oslo Size 1 = 32 kg / Size 4 = 41 kg (approx.)

£589
OSLO FROM

EUROPE

OUALITY

WINTER

OSLO ONLY



DAVOS ONLY



Optional Extras: Davos

Rail stopper

Rear leg set



	SIZE	DAVOS	OSLO
1	200 X 200 cm	£589	£734
2	250 X 200 cm	£634	£810
3	300 X 200 cm	£687	£853
4	350 X 200 cm	-	£905

OPTIONAL EXT	RAS	
REAR LEG SET (DAVOS ONLY)	£52	-
SAFE LOCK SYSTEM KIT (OSLO ONLY)	-	£33



OSLO





MISTRAL & MISTRAL XL

The perfect porch for touring holidays

Internal roll up privacy blinds / Simple to erect

FROM

Technical Data:

Height: To fit caravans from 235 - 250 cm

Roof Width: Floor sizes: Mistral: 300 x 240 cm 250 cm Mistral XL: 360 x 240 cm 310 cm

Frame:

Mistral XL

25 mm EasyGrip steel Mistral 28 mm EasyGrip steel Mistral XL

Combined weight (canvas + standard frame):

Mistral 16,5 kg Mistral XL 21 kg

Colour:

charcoal / grey Mistral Mistral XL charcoal / grey

Roof and wall material: TenCate touring quality coated polyester.

Frontpanel: Zip out panel.

Sidepanels: Fitted doors both on the left and right-hand side, with part fly screen and sewn in rear cushion pads.





Mistral / Mistral XL frame diagram

PRODUCT	СМ	PRICE
MISTRAL	300 x 240 cm	£780
MISTRAL XL	360 x 240 cm	£883

OPTIONAL EXTRAS	
SAFE LOCK SYSTEM KIT	£33
REAR UPRIGHT LEGS (SET OF 2)	£52

SAFARI

An introduction to quality seasonal porch awnings

Increase space by fitting an additional annex

Technical Data:

Height: To fit caravans from 235 - 250 cm

Floor sizes: Roof Width: 320 x 240 cm 280 cm

Frame Options: 25 mm EasyGrip steel

Lightweight Fibertech Plus

Colour: charcoal / grey

Roof and wall material: TenCate All Season coated polyester.

Frontpanel: Can be rolled down or zipped out.

Sidepanels: Both panels are fitted with a door and can be

zipped out to attach a Safari annex. Sewn in rear cushion pads

on either side.

Combined weight (canvas + frame):

Safari with Annex (215 x 130 cm)

Steel 29 kg FibreTech Plus 25 kg

Optional Extras:

- SafeLock System Kit
- Rail stopper
- Safari Annex
- Inner tent
- Veranda pole

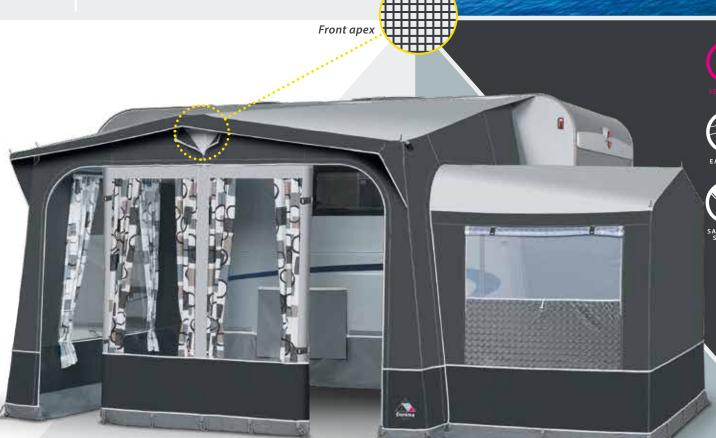


Safari frame diagram

PRODUCT	СМ	SAFARI
SAFARI WITH EASYGRIP STEEL FRAME	320 X 240	£958
SAFARI WITH FIBRETECH PLUS FRAME*	320 X 240	£1111

OPTIONAL EXTRAS	
SAFARI ANNEX	£440
ALU FRAME UPGRADE FOR SAFARI ANNEX	£41
SAFELOCK SYSTEM KIT	£33
INNERTENT	£109

^{*}THE FIBRETECH PLUS FRAME OPTION IS NOT SUITABLE FOR SEASONAL SITE USE



OUALITY

OUALITY







OMEGA DELUXE

All Season European TenCate Quality porch awning

External zipped privacy blinds fitted as standard / Use of internal or external pegging points allow the mudwalls to be positioned inside or outside

Technical Data:

Height: To fit caravans from 235 - 250 cm

Roof Width: Floor sizes: 340 x 240 cm 300 cm

Frame Options: 25 mm EasyGrip steel

Lightweight Fibertech Plus

charcoal / grey Colour:

Omega De Luxe annex features our double zip system to refit side panel

Roof and wall material: TenCate All Season coated polyester.

Frontpanel: Can be rolled down or zipped out.

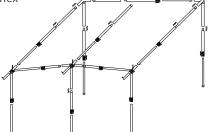
Sidepanels: Both panels are fitted with a door and can be zipped out to attach an Omega annex. Part fly screen fitted to one side panel. Sewn in rear cushion pads to each side.

Combined weight (canvas + frame):

30 kg FiberTech Plus 26 kg

Optional Extras:

- · SafeLock System Kit
- Rail stopper
- Omega De Luxe Annex
- Inner tent
- Veranda pole




Omega De Luxe frame diagram

PRODUCT	СМ	OMEGA DE LUXE
OMEGA DE LUXE WITH EASYGRIP STEEL FRAME	340 X 240	£1174
OMEGA DE LUXE WITH FIBRETECH PLUS FRAME*	340 X 240	£1327

OPTIONAL EXTRAS	
OMEGA DE LUXE ANNEX	£468
INNERTENT	£109
SAFELOCK SYSTEM KIT	£33
ALU FRAME UPGRADE FOR OMEGA DE LUXE ANNEX	£41

^{*}THE FIBRETECH PLUS FRAME OPTION IS NOT SUITABLE FOR SEASONAL SITE USE



Omega De Luxe with Annex (215 x 130 cm)

QUATTRO 225 & 275

All Season European TenCate Quality porch awnings

 ${\it Dual\ gradient\ roof\ /}$

Use of internal or external pegging points allow the mudwalls to be positioned inside or outside

Technical Data:

Height: To fit caravans from 235 - 250 cm

Floor sizes: Roof Width: 225: 225 × 200 cm 195 cm

275: 275 × 200 cm 245 cm

charcoal / grey

Frame options:

Colour:

225 & 275: 25 mm EasyGrip steel

ALU EasyGrip

Roof and wall material: TenCate All Season coated polyester.

Frontpanel: One front panel, can be rolled down or zipped out.

₹ TE

Sidepanels: Both panels are fitted with a door, part fly screen and sewn in

rear cushion pads.

QUATTRO 275

Combined weight (canvas + frame):

Quattro 225 with steel frame = 27 kg (approx.)

Quattro 225 with ALU frame = 20 kg (approx.)

Quattro 275 with steel frame = 30 kg (approx.)

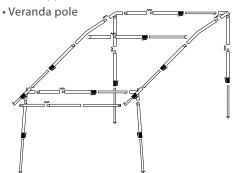
Quattro 275 with ALU frame = 22 kg (approx.)

pped out. d sewn in £703

225 & 275 Optional Extras:

SafeLock System Kit

• Rail stopper




Quattro 225 & 275 frame diagram

PRODUCT	QUATTRO 225 & 275
QUATTRO 225 WITH EASYGRIP STEEL FRAME	£703
QUATTRO 225 WITH EASYGRIP ALU FRAME*	£781

OPTIONAL EXTRAS	
QUATTRO 275 WITH EASYGRIP STEEL FRAME	£780
QUATTRO 275 WITH EASYGRIP ALU FRAME*	£858
SAFELOCK SYSTEM KIT	£33









Part fly screen to both side panels

Under canopy

FROM





Ventilation

QUATTRO 380 & 430

The ultimate stability for quality porch awnings

Dual gradient roof / Use of internal or external pegging points allow the mudwalls to be positioned inside or outside

Technical Data:

Height: To fit caravans from 235 - 250 cm

 Floor sizes:
 Roof Width:

 380: width 380 × depth 240 cm
 340 cm

 430: width 430 × depth 240 cm
 390 cm

Colour: charcoal / grey

Frame options:

380 & 430: 25 mm EasyGrip steel 28 mm EasyGrip steel

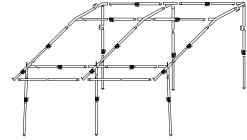
Roof and wall material: TenCate All Season coated polyester.
Frontpanel: Can be rolled down or zipped out.
380 & 430 Two front panels with central zip.
Sidepanels: Both panels are fitted with a door, part fly screen and sewn in rear cushion pads.

Combined weight (canvas + frame):

Quattro 380 with steel frame = 36 kg (approx.) Quattro 430 with steel frame = 39 kg (approx.)

380 & 430 Optional Extras:

- Roof lining for Quattro 380 or 430
- Veranda pole



Quattro380 & 430 frame diagram

PRODUCT	QUATTRO 380 & 430
QUATTRO 380 WITH 25 mm EASYGRIP STEEL FRAME	£1174
QUATTRO 380 WITH 28 mm EASYGRIP STEEL FRAME	£1257
OLIATTEO 430 WITH 25 mm EASYGDID STEEL EDAME	£1265

QUATTRO 430 WITH 25 mm EASYGRIP STEEL FRAME	£1265
QUATTRO 430 WITH 28 mm EASYGRIP STEEL FRAME	£1348

380 & 430 OPTIONAL EXTRAS	
WINTER PACKAGE 25 mm EASYGRIP STEEL	£130
WINTER PACKAGE 28 mm EASYGRIP STEEL	£148
ROOF LINING QUATTRO 380	£102
ROOF LINING QUATTRO 430	£110
SAFELOCK SYSTEM KIT	£33





DOREMA AIR AWNINGS



We have embraced this and combined our recognised quality with the air technology to create an extensive range of strong and durable inflatable awnings. Our designs compliment the traditional with the modern.

Our EAF (Easy Air Frame) System, with its single inflation point and multivalve deflation points, make our air frames very simple and fast to use.

When inflated, the isolation valves provide stability, reliability and easy maintenance.

Our innovations and designs enhance space and creates an extra dimension to the joy of modern-day camping.

DAYTONA AIR

Double your living space with ease

The pioneer of traditional shaped full air awnings / Easy Air Frame System (EAF) / Single Inflation Point / Isolation Valves

Technical Data:

Depth: 240 cm **Sizes:** 775 - 1125

Daytona Air main frame system
(additional roof support and storm tubes are supplied as standard on sizes 9-19)

Colour: charcoal / grey

Frame: Easy Air Frame System (EAF)

Recommended air pressure 8-10 psi

Lightweight canopy poles supplied as standard on all sizes.


Material Roof: TenCate All Season quality coated polyester. Material Sides: TenCate All Season quality coated polyester. Frontpanels: Both front panels are fitted with a door and can be rolled down or zipped out.

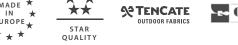
Sidepanels: Both panels are fitted with a door, part fly screen and can be zipped out to attach a

Daytona Air annex.

Total weight:

Size 6 = 31kg / Size 19 = 46 kg (approx.)





Triple SafeLock System Kit (only for full Air awnings)

ONLY £40

Optional Extras:

- Triple SafeLock System Kit
- Rechargeable Cordless Electric Pump
- Daytona Air annex
- Inner tent
- Starlon carpet
- Palma awning canopy



EAF - Easy Air Frame System

- External single inflation point
 - External multi-valve for rapid deflation
 - · lsolation valves
- Connecting tubes fitted with a reinforced coil
 - Reinforced twin walled inner tube jacket
 - Seamless tubular TPU inner tube with high frequency weld to each end
 - EAF system supplied with a high volume hand pump

210 x 140 cm

Rechargeable Cordless Electric Pump



SIZE	СМ	DAYTONA AIR
6	775 – 800	£1474
7	800 - 825	£1561
8	825 - 850	£1620
9	850 - 875	£1765
10	875 – 900	£1915
11	900 – 925	£2002
12	925 – 950	£2106
13	950 - 975	£2206
14	975 – 1000	£2297
15	1000 - 1025	£2429
16	1025 - 1050	£2519
17	1050 - 1075	£2592
18	1075 – 1100	£2697
19	1100 - 1125	£2797

OPTIONAL EXTRAS	
DAYTONA AIR ANNEX	£589
INNER TENT	£109
TRIPLE SAFELOCK SYSTEM KIT	£40
RECHARCHEABLE CORDLESS ELECTRIC PUMP	£249

Air awnings need to be monitored regularly and may require a top up of air to maintain stability.

LUXORAIR280

LATEST UNIQUE MODERN DESIGN FULL AIR AWNING 280CM DEEP

The Luxor Air 280 is an exciting addition to our superb collection of full air awnings. Specially developed, this luxurious design is enhanced by the generous space that the 280cm depth provides.

Incorporating our Easy Air Frame system, the Luxor Air 280 is rapidly inflated from a single external inflation point. Each air tube section can then be isolated for easy maintenance and to preserve the air pressure within each individual section of the main air frame.

The unique shape allows maximum light to enter the awning adding an extra dimension to your comfort and to the joy of seasonal camping.



FROM

LUXOR AIR 280

Seasonal



Dual apex

Full fly screen to both sides panels



Technical Data:

Depth: 280 cm Sizes: 850 - 1125 Colour: charcoal / grey

Easy Air Frame System (EAF) Frame:

Recommended air pressure 8-10 psi

Lightweight canopy poles supplied as standard on all sizes..

Material Roof: TenCate All Season coated polyester, printed pattern design on the inside.

Material Sides: DormaTex TenCate All Season coated polyester. Frontpanels: Both front panels are fitted with a door and

can be rolled down or zipped out.

Sidepanels: Both panels are fitted with a full fly screen and can be zipped out to attach a Luxor Air 280 annex. A window / door panel to both front corners.

Total weight:

Size 9 = 45 kg / Size 19 = 60 kg (approx.)

Optional Extras:

- 2 x Triple SafeLock System Kit
- Rechargeable Cordless Electric Pump
- Luyar Air annay

The state of the s	Luxor Air annexInner tentStarlon carpet
	- Stanon Carpet
Luxor Air 280 with Annex 150 x 220 cm	

SIZE	СМ	LUXOR AIR 280
9	850 - 875	£2550
10	875 – 900	£2728
11	900 - 925	£2814
12	925 – 950	£2929
13	950 - 975	£3042
14	975 – 1000	£3156
15	1000 - 1025	£3357
16	1025 - 1050	£3471
17	1050 - 1075	£3560
18	1075 - 1100	£3647
19	1100 - 1125	£3736

OPTIONAL EXTRAS		
LUXOR AIR ANNEX	£783	
INNERTENT	£127	
TRIPLE SAFELOCK SYSTEM KIT	£40	
RECHARCHEABLE CORDLESS ELECTRIC PUMP	£249	

Air awnings need to be monitored regularly and may require a top up of air to maintain stability.

HORIZON AIR DELUXE

New for 2021! The ultimate seasonal full air awning, now with fitted zipped privacy blinds

Easy Air Frame System / Interchangeable front panels with zipped arched door way / Fitted with twin mud walls

Technical Data:

 Depth:
 240 cm

 Sizes:
 775 - 1200

 Colour:
 charcoal / grey

Frame: Easy Air Frame System (EAF)

Recommended air pressure 8-10 psi

Privacy Blinds: External zipped privacy blinds fitted to

all windows.

Lightweight canopy poles supplied as standard on all sizes.

Material Roof: TenCate All Season coated polyester, printed pattern design on the inside.

Material Sides: DormaTex TenCate All Season coated polyester. *Frontpanels:* These panels can be rolled down or zipped out. Both panels are interchangeable, allowing the fitted zipped arched doorway to have two optional layouts.

Sidepanels: Both panels are fitted with a door, full fly screen and can be zipped out to attach a Horizon Air Annex.

Total weight:

Size 6 = 37 kg / Size 22 = 65 kg (approx.)

£2360









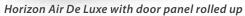
HORIZON AIR DELUXE

Seasonal



- Triple SafeLock System Kit
- Rechargeable Cordless Electric Pump
- Horizon Air annex
- Inner tent
- Veranda pole
- Starlon carpet
- Palma awining canopy







SIZE	СМ	HORIZON DLX
6	775 – 800	£2360
7	800 - 825	£2443
8	825 - 850	£2525
9	850 - 875	£2606
10	875 – 900	£2775
11	900 - 925	£2855
12	925 – 950	£2963
13	950 - 975	£3069
14	975 – 1000	£3174
15	1000 - 1025	£3363
16	1025 - 1050	£3469
17	1050 - 1075	£3553
18	1075 - 1100	£3632
19	1100 - 1125	£3716
20	1125 - 1150	£3799
21	1150 - 1175	£3883
22	1175 - 1200	£3953

OPTIONAL EXTRAS	
HORIZON AIR ANNEX	£762
INNER TENT	£109
TRIPLE SAFELOCK SYSTEM KIT	£40
RECHARCHEABLE CORDLESS ELECTRIC PUMP	£249

Air awnings need to be monitored regularly and may require a top up of air to maintain stability.

MAGNUM AIRFORCE ALLSEASON

The latest generation of versatile porch awnings

External single inflation point / Flexible layout combinations to suit your desired living space / Free standing left and right AddExes

Technical Data:

Height: To fit caravans from 235 - 250 cm

Floor sizes: Roof Width: 260: 260 x 280 cm 260 cm 390: 390 x 280 cm 390 cm

AddEx: 270 x 280 cm n/a

Colour: charcoal / grey

Easy Air Frame System (EAF) Frame:

Recommended air pressure 8-10 psi

Privacy Blinds: Internal zipped privacy blinds fitted to

all windows.

Rear upright poles and sewn in rear cushion pads supplied

as standard.

Material Roof: TenCate All Season coated polyester, printed pattern

design on the inside.

Material Sides: DormaTex TenCate All Season coated polyester. Frontpanels: All panels can be rolled down or zipped out.

Sidepanels: Both panels are fitted with a door and can be rolled back to

Pattern rook

open up the side.

Total weight:

27 kg (approx.) 390 37 kg (approx.) AddEx 13 kg (approx.)








OUALITY



MAGNUM AIRFORCE ALLSEASON

Seasonal



- Rail stopper
- Left / Right AddEx
- Inner tent
- Roof lining
- Veranda Air tube
- Rechargeable Cordless Electric Pump
- Sun canopy

AddEx rear panel has a window with fitted internal zipped privacy blind

Bottom of AddEx rear panel can be unzipped for easy access to storage lockers on caravan.



Magnum Air Force 260 All Season with Sun Canopy and Left AddEx with panels zipped out



Magnum AirForce 390 All Season

AddExes are fully sealed to the side of the porch awning by an all round covered zip. Please note that the AddExes do not fit into the caravan awning rail.

PRODUCT	СМ	MAGNUM AF AS
MAGNUM AIR FORCE 260 AS	260 X 280	£1543
MAGNUM AIR FORCE 390 AS	390 X 280	£1841

OPTIONAL EXTRAS		
ADDEX LEFT OR RIGHT	£920	
ADDEX INNER TENT LEFT / RIGHT	£67	
ROOF LINING ADDEX LEFT/RIGHT	£34	
260 SUN CANOPY	£132	
390 SUN CANOPY	£173	
260/390 INNER TENT	£72	
260 ROOF LINING	£37	
390 ROOF LINING	£56	
RECHARCHEABLE CORDLESS ELECTRIC PUMP	£249	

Air awnings need to be monitored regularly and may require a top up of air to maintain stability.

DOREMA SUN CANOPY

Our experience spreads across many years of producing awnings for campers around the world.

We recognise that for some just a simple or elegant looking sunshade is all that is required to appreciate the vast open spaces of the great outdoors.

Our collection of Sun Canopies offers you the ability to relax in freedom, creating an extra dimension to the joy of simple camping.









UNI, MONACO & NICE SUNCANOPIES

A simple collections of sunshades

Manufactured with lightweight European materials / Optional Frame Upgrade

FROM

Technical Data:

CANOPY UNI

Roof Sizes:

Size: 1: Width 240 x Depth 220 cm Size: 2: Width 300 x Depth 220 cm

Colour: grey

Coated polyester Material:

Combined weight (canvas + frame):

Steel = 5 kgALU = 4 kg

CANOPY MONACO

Depth: 220 cm

Sizes: 660 - 1020 cm

Colour: grey

Material: Coated polyester

Combined weight (canvas + frame):

Steel Frame Size 2 = 12 kg / Size 10 = 14 kg

Size 2 = 10 kg / Size 10 = 12 kg

CANOPY NICE

Depth: 220 cm

Sizes: 660 - 1020 cm

Colour: grey

Material: Coated polyester

Combined weight (canvas + frame):


Steel Frame Size 2 = 13 kg / Size 10 = 15 kgSize 2 = 11 kg / Size 10 = 13 kg**ALU Frame**











Optional extra:

• EasyGrip Alloy Upgrade

Optional extra:

ALU Frame

• EasyGrip Alloy Upgrade

Optional extra:

• EasyGrip Alloy Upgrade



SIZE	SIZE	UNI
1	240 X 220 cm	£138
2	300 X 220 cm	£158
EASY	GRIP ALLOY UPGRADE	£13

SIZE	A-MEASUREMENT	MONACO
2	660 -700	£183
3	700 -740	£191
4	740 -780	£205
5	780 - 820	£222
6	820 - 860	£236
7	860 - 900	£248
8	900 - 940	£263
9	940 - 980	£281
10	980 - 1020	£293
EASY	GRIP ALLOY UPGRADE	£13

SIZE	A-MEASUREMENT	NICE
2	660 -700	£228
3	700 -740	£237
4	740 -780	£248
5	780 - 820	£262
6	820 - 860	£275
7	860 - 900	£292
8	900 - 940	£305
9	940 - 980	£320
10	980 - 1020	£334
EASYGRIP ALLOY UPGRADE £13		

PANORAMA SUNCANOPY

The choice is yours

Arched zip out side panels with 5 colour choices / 240 cm depth / Two frame options / Fitted with SafeLock System

Steel Frame

Technical Data:

Depth: 240 cm

Sizes: 770 - 1025 cm

Colour: 5 colour options (see images below)

Frame Options: 22 mm Steel

25 mm ALU

Material Roof & Sides: TenCate lightweight coated polyester.

Size 4 = 19 kg / Size 15 = 24 kg

% TENC

OUALITY

FROM

Combined weight (canvas + frame):

ALU Frame Size 4 = 16 kg / Size 15 = 21 kg

Optional Extras:

SafeLock System Kit





FROM



MONDIAL SUNCANOPY

Curved and shaped in all the right places

Zip Out Side panels / Optional Sun Wings / 240cm depth / Fitted with SafeLock System

Technical Data:

Depth: 240 cm

Sizes: 850 - 1050 cm
Colour: charcoal / grey

Standard Frame: 28 mm EasyGrip steel

Material Roof & Sides: TenCate All Season coated polyester Sidepanels: Both panels can be zipped out

Combined weight (canvas + frame):

Steel Frame Size 9 = 24 kg / Size 16 = 39 kgALU Frame Size 9 = 17 kg / Size 16 = 26 kg

Sun Wings 2 kg each



SafeLock System Kit

• Sun Wings





SIZE	СМ	EASYGRIP STEEL
9	850 - 875	£879
10	875 – 900	£902
11	900 – 925	£912
12	925 – 950	£929
13	950 - 975	£940
14	975 – 1000	£960
15	1000 - 1025	£974
16	1025 - 1050	£989

OPTIONAL EXTRAS	
SAFELOCK SYSTEM KIT	£33
SUN WINGS (SET OF 2)	£136

Mondial Sun Canopy with Sun Wings (with central leg removed)

Sun canopies are for sunshade use only and should not be used overnight or left unatttended.

PALMA AWNING CANOPY

The perfect extension to your awning

Compatible with a selection of Dorema full awnings / Fast and simple to attach to the awning / Two frame options

STENC





Technical Data:

Depth: 240 cm

Sizes: 5-22 (charcoal / grey)

5-19 (blue / grey)

Palma Awning Canopy needs to be ordered in the same size as your awning.

Figure of 8 profile supplied as standard to attach canopy onto the awning.

blue / grey Colour:

charcoal / grey

Frame Options: 22 mm Steel

25 mm ALU

Optional Extras:

 SafeLock Universal System
• SafeLock System Kit
• Side panel

SIZE	СМ	22 MM STEEL	25 MM ALU
5	750 – 775	£327	£373
6	775 – 800	£336	£382
7	800 - 825	£343	£389
8	825 - 850	£352	£398
9	850 - 875	£366	£412
10	875 - 900	£388	£433
11	900 - 925	£398	£443
12	925 - 950	£412	£457
13	950 - 975	£426	£471
14	975 – 1000	£434	£479
15	1000 - 1025	£443	£488
16	1025 - 1050	£461	£506
17	1050 - 1075	£472	£517
18	1075 - 1100	£483	£528
19	1100 - 1125	£493	£538
20	1125 - 1150	£511	£556
21	1150 - 1175	£514	£559
22	1175 - 1200	£530	£575



Sun canopies are for sunshade use only and should not be used overnight or left unatttended.


Material Roof & Sides: TenCate lightweight coated polyester. Side Panels: Side panels are tied directly to the main frame. **Combined weight** (canvas + frame):


Steel Frame Size 5 = 15 kg / Size 22 = 20 kgALU Frame Size 5 = 10 kg / Size 22 = 15 kg

Side Panels



Palma Awning Canopy





STARLON® AWNINGCARPET

Heavy Duty, strong & durable

Dorema has developed this user friendly carpet to ensure the optimal compatibility with your new awning. Starlon is produced in two complimentary colours: Grey and Blue.

This quality carpet is hardwearing, making it suitable for weekend campers and the more enthusiastic seasonal campers. The texture is soft and comfortable especially when the little ones are running around in their bare feet.

Accidental stains such as coffee or red wine are easily removed by using a damp cloth. The construction of the weave allows the Starlon Awning Carpet to breathe making it friendly to the ground beneath.

	AWNING SIZE	CARPET SIZE
WHICH AWNING CARPET SIZE DO I NEED? *	4-5-6	400 cm
	7-8-9-10	500 cm
	11-12-13-14	600 cm
	15-16-17-18-19	700 cm
	20-21-22	800 cm

DEPTH 250 CM		DEPTH 28	0 CM
250 × 400	£87	280 × 400	£98
250 × 500	£107	280 × 500	£125
250 × 600	£130	280 × 600	£145
250 × 700	£152	280 × 700	£174
250 × 800*	£179	280 × 800*	£205

£145 £184 £224 £263 £307

DEPTH 300 CM		DEPTH 350 CM
300 × 400	£107	350 × 400*
300 × 500	£136	350 × 500*
300 × 600	£158	350 × 600*
300 × 700	£184	350×700*
300 × 800*	£217	350 × 800*



FRAMES & ACCESSORIES

STEEL & FIBRETECH PLUS FRAMES

FOR MODELS	SIZE	EASYGRIP STEEL 25mm	EASYGRIP STEEL 28mm	FIBRETECH PLUS
DAYTONA 240, GARDA 240, MULTI NOVA	4-9	£161	£219	£293
DAYTONA 240, GARDA 240, MULTI NOVA	10 - 14	£191	£247	£388
DAYTONA 240, GARDA 240, MULTI NOVA	15 - 17	£219	£296	£457
DAYTONA 240, GARDA 240, MULTI NOVA	18 - 19	£219	£296	£465
GARDA XL270, DAYTONA XL270, DAYTONA XL300	4-9	£185	£243	£293
GARDA XL270, DAYTONA XL270, DAYTONA XL300	10 - 14	£228	£284	£388
GARDA XL270, DAYTONA XL270, DAYTONA XL300	15 - 17	£262	£339	£457
GARDA XL270, DAYTONA XL270, DAYTONA XL300	18 - 19	£270	£347	£465
EMERALD 270, PRESIDENT 250, XL280, XL300	8 - 9	-	£262	£373
EMERALD 270, PRESIDENT 250, XL280, XL300	10 - 14	-	£316	£424
EMERALD 270, PRESIDENT 250, XL280, XL300	15 - 17	-	£369	£493
EMERALD 270, PRESIDENT 250, XL280, XL300	18 - 19	-	£378	£503
ROYAL 350 DE LUXE	8 - 9	-	£440	-
ROYAL 350 DE LUXE	10 - 12	-	£501	-
ROYAL 350 DE LUXE	13 - 17	-	£575	-
ROYAL 350 DE LUXE	18 -22	-	£589	-
ONYX 270	9 - 10	-	£472	-
ONYX 270	11 - 12	-	£503	-
ONYX 270	13 - 14	-	£530	-
ONYX 270	15 -16	-	£570	-

ACCESSORIES

QUICK LOCK PAD, SET OF 3
SAFELOCK SYSTEM KIT SET OF 2
SAFELOCK SYSTEM KIT SET OF 3 (FULL AIR AWNINGS ONLY)
SAFELOCK UNIVERSAL KIT SET OF 2
INNER TENT ANNEX UNIVERSAL
LADDER STRAPS, PER SET OF TEN
EASYGRIP CLAMP: 22, 25 OR 28 MM, PER 4 INC. HEX KEY
RAIL STOPPERTO SECURE PORCH AWNINGS & CANOPIES IN THE RAIL
TEAR-AID A REPAIR SET FOR TEN CATE COATED POLYESTER
TEAR-AID B REPAIR SET FOR PVC COATED POLYESTER
ADAPTION KIT FOR THULE / OMNISTOR / FIAMMA / DOMETIC 300 CM
RECHARGEABLE CORDLESS ELECTRIC PUMP

CORDLESS ELECTRIC PUMP

High Performance, Rechargeable Electric Air Pump Integrated 12V DC battery, standard 110-240 AC DC adaptor.



CURTAIN DESIGNS

The awnings can only be supplied with the curtains as illustrated in the brochure.



8159



3615





3623







3236

Please contact your local dealer for more details and prices.

7009



UNIVERSAL INNER TENT

STORMPOLE

For extra stability. Available in Steel, Aluminium and FibreTech Plus.

SAFELOCK SYSTEM KIT (SET OF 2) Fits all current Dorema poled, full awn, & porch awnings *(Except Davos Winter Porch)*

Now available for previous models for universal use. Consisting of 2 x straps, 2 x high tension springs and 2 x large steel pegs.



TRIPLE SAFELOCK SYSTEM KIT (SET OF 3)

All Dorema Full Air awnings are equipped with SafeLock System buckles to attach these straps. Consisting of 3 x straps, 3 x high tension springs and 3 x large steel pegs, the Triple SafeLock System Kit is available as a must have optional extra.







FRAMES



The Steel frames offer great stability and are easy to assemble with the EasyGrip clamp system. When you have a seasonal pitch, we highly recommend to use our 28 mm steel frames for extra stability and a carefree stay.

2 ALU QUICK SYSTEM

ALU QUICK SYSTEM: The ultra light aluminium frame consists of only three major sections and three roof support poles. Each section contains a number of poles which are telescopic or are connected together with a spring system. All angle joints are made of steel.

- Lightweight (about half the weight of steel).
- No rust

3 FIBRETECH PLUS

The very latest in fibreglass frame technology, manufactured from 30 mm and 25,5 mm diameter tubing. This is a top quality woven fibreglass tube that is incredibly strong, easy to handle and simple to erect. The unique construction of the FibreTech Plus frame ensures a degree of flexibility with maximum strength at all times.

- Ultra light and flexible
- Easy to erect
- Very stable
- Long life
- New EasyGrip clamp system

4 EASY AIR FRAME SYSTEM (EAF)

The Easy Air Frame System consists of seamless TPU inner tubes that are high frequency welded on the ends. The inner tubes are protected within reinforced twin walled outer jackets. Inflation is achieved by an external single valve system that incorporates isolation valves which isolate each section of the main air frame. This also helps to preserve the air pressure within each inner tube. For rapid deflation, simply open the isolation valves and release the the air pressure from external multi-valves which are located at the front of the awning. The Easy Air Frame is only inflated to 8 -10 psi (max.) and makes the pitching of the air awning fast and simple.



FRAME COMPOSITION

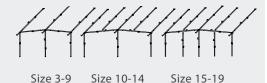
Awnings

VERANDA, ROOF SUPPORT, STORM AND CANOPY POLES

AWNINGS (SIZE)

3-9: 3 Roof support poles & 3 Stormpoles 10-14: 5 Roof support poles & 3 Stormpoles 15-22: 5 Roof support poles & 5 Stormpoles

DAYTONA -GARDA RANGE



EMERALD 270-PRESIDENT RANGE



ROYAL 350 DE LUXE (SIZE)

8 & 9: 3 Roof support poles & 3 Stormpoles 10-12: 5 Roof support poles & 3 Stormpoles 13-22: 5 Roof support poles & 5 Stormpoles

ROYAL 350 DE LUXE

Size 8-9 Size 10-12 Size 18-22

ONYX 270





QUICKLOCK PADS

Supplied as standard with all Dorema full poled awnings, Davos winter porch, Vario, Panorama and Mondial Sun Canopies.





Stormpole

Canopy pole

Veranda pole

Roof support pole

